Yanmar type 4BY180Z

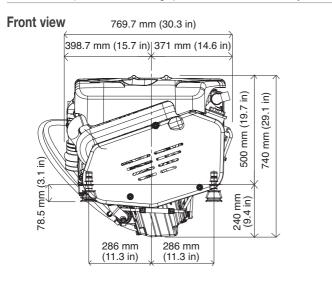
The Powerful Gem

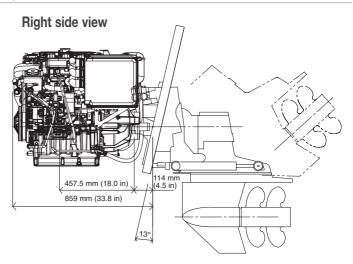


Configuration	In line, 4-stroke cycle, water cooled diesel engine		
Maximum output at crankshaft *	132 kW (180 mhp) / 4000 rpm		
Continuous rating output at crankshaft	102 kW (137 mhp) 3600 rpm		
Displacement	1.995 L (122 cu in)		
Bore x stroke	84 mm x 90 mm (3.31 in x 3.54 in)		
Cylinders	4, Common Rail with vertical injectors		
Combustion system	Direct injection		
Aspiration	Wastegated, turbocharged with intercooler		
Starting system	Electric starting 12 V - 2 kW		
Alternator	12 V - 150 A		
Cooling system	Fresh water cooling with heat exchanger, and sea water cooled charge air cooler		
Lubrication system	Totally enclosed, forced lubricating system with pump		
Can Bus	Device net according to NMEA 2000 protocol		
Direction of rotation (crankshaft)	Counter clockwise viewed from stern		
Dry weight without gear	250 kg (551 lbs)		
Environmental	EPA Tier 2, RCD, SAV, BSO. Meets the EU comprehensive emissions regulation 2006		
Engine mounting	Rubber type antivibration mounting		
-	-		

NOTE: Fuel condition: Density at $15^{\circ}C = 0.84$ g/cm³; 1kW = 1.3596 mhp = 1.3410 HP * Fuel temperature 40°C at the inlet of the fuel injection pump (ISO 8665) Technical data is according to ISO 8665 / 3046

Dimensions (For detailed line-drawings, please refer to our web-site: www.yanmarmarine.com)

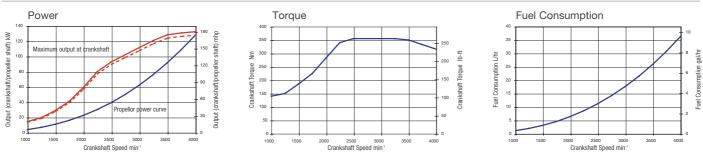




4BY180Z w/ BravoX-3 Sterndrive



Performance Curves (Output is according ISO 8665 - Output includes +/- 3% tolerance)



Yanmar & Mercruiser sterndrive set Engine

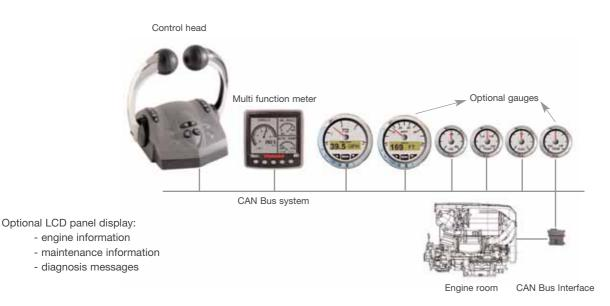
Model	"Mercruiser" Bravo Sterndrive series						
Туре	Bravo X-3						
Dry weight	98 kg (216 lbs)						
Reduction ratio (fwd/asn)	1,5/1,5	1,65/1,65	1,81/1,81	2,00/2,00	2,20/2,20		
Propeller speed (fwd/asn)	2400/2400	2181/2181	1989/1989	1800/1800	1636/1636		
Direction of rotation (propeller shaft - fwd)	Clockwise & counter clockwise viewed from stern						
Dry weight engine and gear	348 kg (767 lbs)						
Length engine and gear	925 mm (36 in)						

1, Inner and outer transom surface must be parallel within 3mm in area covered by transom plates and remain within transom thickness limits. 2, Area covered by gimbal housing assembly must be flat to within 1.6mm.

3, Area covered by inner transom plate must be flat to within 3.2mm 4, Transom angle: 13° to 16°

5, Also available with: BravoX-1 and BravoX-2. Contact your local supplier for available configurations

Instrument Panels



Accessories

Standard Package

- Set of flexible mounts
- Alternator 12 V 150 A single pole (24V is not available)
- Engine top and belt cover
- Power steering pump

Optional

- High riser mixing elbow
- Exhaust side dipstick
- ECU boat mount kit
- Glow plug controller and related parts

- Exhaust mixing elbow (L-type)
- · Single side mount control head (throtle position sensor included)
- CAN tachometer with digital display
- Dual top mount Teleflex control head (throtle position sensor included)
- Teleflex CAN single and double top mount control heads
- Teleflex interface module for analogue sensors (engine oil pressure, fuel tank level, etc)
- Various gauges

Texts and illustrations are not binding. Yanmar Marine reserves the right to introduce adaptations without prior notification.

www.yanmarmarine.com

