# Yanmar type 6BY220





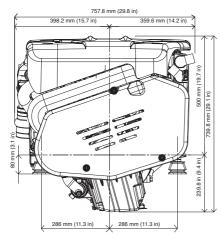


Configuration	In line, 4-stroke cycle, water cooled diesel engine		
Maximum output at crankshaft *	162 kW ( 220 mhp) / 4000 rpm		
Continuous rating output at crankshaft	124 kW (167 mhp) 3600 rpm		
Displacement	2.993 L (183 cu in)		
Bore x stroke	84 mm x 90 mm (3.31 in x 3.54 in)		
Cylinders	6, Common Rail with vertical injectors		
Combustion system	Direct injection		
Aspiration	Wastegated, turbocharged with intercooler		
Starting system	Electric starting 12 V - 2 kW		
Alternator	12 V - 150 A		
Cooling system	Fresh water cooling with heat exchanger, and sea water cooled charge air cooler		
Lubrication system	Totally enclosed, forced lubricating system with pump		
Can Bus	Device net according to NMEA 2000 protocol		
Direction of rotation (crankshaft)	Counter clockwise viewed from stern		
Dry weight without gear	310 kg (683 lbs)		
Environmental	EPA Tier 2, RCD, SAV, BSO. Meets the EU comprehensive emissions regulation 2006		
Engine mounting	Rubber type antivibration mounting		

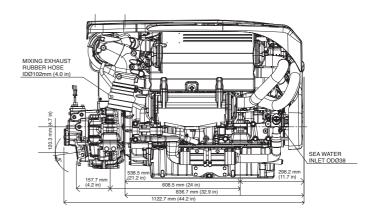
NOTE: Fuel condition: Density at  $15^{\circ}C = 0.84$  g/cm<sup>3</sup>; 1kW = 1.3596 mhp = 1.3410 HP \* Fuel temperature 40°C at the inlet of the fuel injection pump (ISO 8665) Technical data is according to ISO 8665 / 3046

Dimensions (For detailed line-drawings, please refer to our web-site: www.yanmarmarine.com)

### Front view



## **Right side view**



6BY220 w/ KMH40A marine gear



Performance Curves (Output is according ISO 8665)

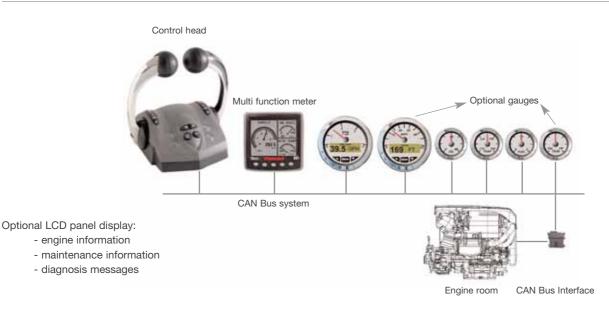


#### Marine gear (examples) \*\*

Model	KMH40A				
Туре	Mechanical multi-disc				
Dry weight	35 kg (77 lbs)				
Reduction ratio (fwd/asn)	1,24/1,24	1,53/1,53	2,04/2,04	2,45/2,45	
Propeller speed (fwd/asn)	2903/2903	2353/2353	1765/1765	1469/1469	
Direction of rotation (propeller shaft - fwd)	Clockwise & counter clockwise viewed from stern				
Dry weight engine and gear	245 kg (761 lbs)				
Length engine and gear	1053mm (41 in)				

\*\* Other marine gearboxes and configurations available upon request. Contact your local supplier for more information.

#### Instrument Panels



#### Accessories

#### Standard Package

- Set of flexible mounts
- Alternator 12 V 150 A single pole (24V is not available)
- Engine top and belt cover

#### Optional

- High riser mixing elbow
- Exhaust side dipstick
- ECU boat mount kit
- Glow plug controller and related parts

- Exhaust mixing elbow (L-type)
- Single side mount control head (throtle position sensor included)
- CAN tachometer with digital display
- Dual top mount Teleflex control head (throtle position sensor included)
- Teleflex CAN single and double top mount control heads
  - Teleflex interface module for analogue sensors (engine oil pressure, fuel tank level, etc)
  - Various gauges

Texts and illustrations are not binding. Yanmar Marine reserves the right to introduce adaptations without prior notification.

